

Measure V Bond Program Update

La Mesa – Spring Valley Schools
Presentation to the Citizens' Bond Oversight Committee
March 17, 2023

Mark Claussen, Bond Program Manager



Program Update Overview

- Current Project Status
- Upcoming Activities
- Financial Summary
- Schedule Summary



Current Project Status

- Since Last Report March 15, 2022
- Continue Bundle A Entrance Improvements four Middle Schools
- Received Bids for Bundle B work
- Continue Design of Bundle C, D, and E School Site Improvements
- Release RFQ for Lease Lease-Back (LLB) development teams Bundles D and E
- Start drainage analysis STEAM fields



Bundle B Bid Result Summary

- Summer 2023 construction start
- Amendment to LLB contract approved at May 9 Governing Board

\$2,466,601	
\$3,119,559	
\$1,291,371	
\$ 934,806	
\$1,916,296	
<u>\$1,443,077</u>	
\$11,297,196	
\$11,796,687	\$499,49
	\$3,119,559 \$1,291,371 \$ 934,806 \$1,916,296 <u>\$1,443,077</u> \$11,297,196


3499,491 under budget

Measure V CBOC Update May 17, 2023



LMACC Entrance Modernization








Access Improvements, New Marquee, Landscaping



LMACC Entrance Modernization







Fencing, Graphic Panels, Paint



STEAM Academy








Access Improvements, New Marquee, Fencing, Landscaping, Graphic Panels



Parkway Sports and Health Science Academy







New Marquee, Landscaping, Graphic Panels, Painting



Spring Valley Academy







New Marquee, Landscaping, Window Graphics, Paint



Upcoming Activities

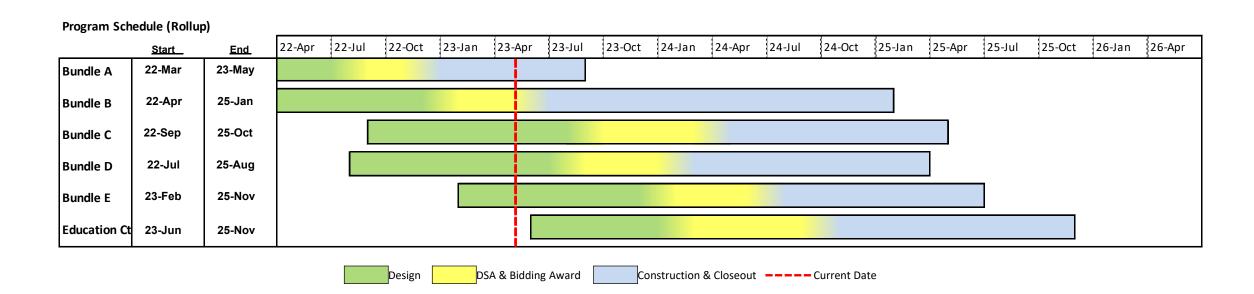
- Start Bundle B construction, 7 School Site Improvements
- Continue Design of Bundle C, D, and E School Site Improvements
- Select LLB contractor Bundles D & E

Current Program Financial Summary

Project Name	Original Budget	Current Budget	Budget Changes	Committed Costs	Expenditures	Remaining Budget	% Committed
Elementary Schools							
Avondale Site Improvements	\$2,640,853.53	\$2,147,528.43	(\$493,325.10)	\$229,504.90	\$66,785.90	\$1,918,023.53	10.69%
Bancroft Site Improvements	\$1,893,596.29	\$1,850,271.19	(\$43,325.10)	\$189,804.90	\$58,351.50	\$1,660,466.29	10.26%
Casa de Oro Site Improvements	\$4,121,685.39	\$3,754,236.87	(\$367,448.52)	\$441,916.28	\$309,737.64	\$3,312,320.59	11.77%
Fletcher Hills Elementary School	\$4,142,269.06	\$4,145,479.86	\$3,210.80	\$264,745.80	\$22,174.65	\$3,880,734.06	6.39%
Highlands Elementary Site Improvements	\$1,602,953.80	\$2,071,531.58	\$468,577.78	\$277,715.59	\$225,353.95	\$1,793,815.99	13.41%
Kempton Site Improvements	\$2,676,367.30	\$2,284,825.98	(\$391,541.32)	\$249,218.68	\$73,670.18	\$2,035,607.30	10.91%
La Mesa Dale Site Improvements	\$8,497,137.87	\$9,883,280.07	\$1,386,142.20	\$718,118.09	\$207,061.76	\$9,165,161.98	7.27%
La Presa Site Improvements	\$4,987,447.34	\$4,880,365.46	(\$107,081.88)	\$378,313.12	\$103,281.12	\$4,502,052.34	7.75%
Lemon Avenue Site Improvements	\$1,751,735.70	\$1,646,141.21	(\$105,594.49)	\$197,265.85	\$64,755.52	\$1,448,875.36	11.98%
Loma Elementary Site Improvements	\$782,071.17	\$951,804.75	\$169,733.58	\$149,491.22	\$120,482.58	\$802,313.53	15.71%
Maryland Avenue Site Improvements	\$1,584,913.59	\$1,469,319.10	(\$115,594.49)	\$183,601.72	\$64,500.42	\$1,285,717.38	12.50%
Murdock Site Improvements	\$1,659,839.77	\$2,853,103.81	\$1,193,264.04	\$228,052.58	\$148,549.56	\$2,625,051.23	7.99%
Murray Manor Site Improvements	\$2,273,753.02	\$2,273,753.02	\$0.00	\$167,845.00	\$20,680.54	\$2,105,908.02	7.38%
Northmont Site Improvements	\$5,408,296.52	\$5,411,170.54	\$2,874.02	\$345,147.00	\$37,193.64	\$5,066,023.54	6.38%
Rancho Site Improvements	\$2,001,411.81	\$2,108,443.46	\$107,031.65	\$188,991.65	\$62,141.15	\$1,919,451.81	8.96%
Rolando Site Improvements	\$2,755,932.66	\$3,630,338.17	\$874,405.51	\$255,090.34	\$66,287.63	\$3,375,247.83	7.03%
Sweetwater Springs Site Improvements	\$5,629,939.77	\$3,958,261.57	(\$1,671,678.20)	\$534,262.16	\$389,667.28	\$3,423,999.41	13.50%
Middle Schools	, , , , , , , , , , , , , , , , , , , ,	, 1, 1	(, , , , , , , , , , , , , , , , , , ,	, , , , ,	,,,,,,	, , , , , , , ,	
Parkway Middle School Entrance Modernizations	\$628,359.69	\$623,275.50	(\$5,084.19)	\$623,275.50	\$400,506.44	\$0.00	100.00%
Parkway Middle School Improvements	\$16.669.083.19	\$16,707,398.74	\$38,315.55	\$1,050,637.24	\$97.712.99	\$15,656,761.50	6.29%
La Mesa Arts Academy Entrance Modernizations	\$628,359.70	\$1.011.163.50	\$382,803.80	\$974.135.31	\$693.786.65	\$37,028.19	96.34%
La Mesa Arts Academy Site Improvements	\$5,568,238.99	\$4,860,487.38	(\$707,751.61)	\$646,503.11	\$303,185.89	\$4,213,984.27	13.30%
Spring Valley Academy Entrance Modernizations	\$628,359.69	\$768,275.50	\$139,915.81	\$747,693.14	\$389,051.87	\$20,582.36	97.32%
Spring Valley Academy Site Improvements	\$3,389,591.21	\$3,449,384.21	\$59,793.00	\$383,588.30	\$285,681.12	\$3,065,795.91	11.12%
STEAM Academy Entrance Modernizations	\$628,359.69	\$782,874.50	\$154,514.81	\$771,131.66	\$560,461.40	\$11,742.84	98.50%
STEAM Academy Site Improvements	\$4,621,369.51	\$4,781,863.53	\$160,494.02	\$383,588.30	\$114,083.02	\$4,398,275.23	8.02%
Other District Sites	¥ 1,02 1,000 1	* 1,1 = 1,5 = 2.5	* *****	7000,000	***********	, ,,,,,,,,,,,,,,,,,,,,,,,,,,,,,,,,,,,	
STEAM Slope Stabilization	\$6,606,524.75	\$6.560.840.70	(\$45,684.05)	\$2,282,329.95	\$2,076,388.20	\$4,278,510.75	34.79%
Infrastructure Repairs - Districtwide	\$6,443,178.98	\$6,443,178.98	\$0.00	\$0.00	\$0.00	\$6,443,178.98	0.00%
Energy Efficiency Projects - Districtwide	\$10,371,056.42	\$10,371,056.42	\$0.00	\$10,371,056.42	\$10,371,056.42	\$0.00	100.00%
Security Fencing	\$718,290.00	\$718,289.50	Ψ0.00	\$718,289.50	\$681,390.50	Ψ0.00	.00.0070
Operations Center Trailer Demolition	\$65,252.63	\$150,732.64	(\$3,146.63)	\$150,732.64	\$150,732.64	\$0.00	100.00%
Portable Building	\$329,545.99	\$92,655.75	(\$291,369.27)	\$92,655.75	\$92,655.75	\$0.00	100.00%
Operations Center Site Improvements	\$1,908,207.11	\$1,931,510.38	\$23,303.27	\$201,727.37	\$41,490.77	\$1,729,783.01	10.44%
Education Service Center	Ψ1,000,201.11	ψ1,001,010.00	Ψ20,000.21	Ψ201,121.01	ψ11, 100.77	\$0.00	10.1170
Education Center Site Improvements	\$6,248,616.17	\$6,248,616.17	\$0.00	\$0.00	\$0.00	\$6,248,616.17	0.00%
Program Common Costs & Contingencies	Ψ0,2-10,010.17	ψο,Σπο,Ο10.17	Ψ0.00	φ0.00	ψ0.00	ΨΟ,Σ-10,010.17	0.0070
Program Administration	\$9,855,691.69	\$8,660,922.64	\$0.00	\$2,543,066.73	\$1,785,756.25	\$6,117,855.91	29.36%
Program Contingency	\$3,000,000.00	\$2,941,736.02	\$451,281.00	\$0.00	\$0.00	\$2,941,736.02	0.00%
Program Reserve	\$4,000,000.00	\$4.000.000.00	\$0.00	\$0.00	\$0.00	\$4.000.000.00	0.00%
Program Totals	\$4,000,000.00 \$136,000,000.00	\$136,424,117.13	\$1,267,035.99	\$26,939,495.80	\$20,084,614.93	\$109,484,621.33	19.75%
i rogram rotais	Ψ130,000,000.00	Ψ130,424,117.13	Ψ1,201,030.99	Ψ±0,333,∓33.00	Ψ20,007,014.93	ψ 103, τ 0τ,021.33	13.7370

La Mesa-Spring Valley Schools

Schedule



La Mesa-Spring Valley Schools Measure V CBOC Update May 17, 2023



Measure V Bond Program Update

Questions.....