

Measure V Bond Program Update

La Mesa – Spring Valley Schools

Presentation to the Citizens' Bond Oversight Committee

September 13, 2023

Dr. Robert Cochran, Director, Business Services and Chief Safety Officer Mark Claussen, Bond Program Manager



Program Update Overview

- Current Project Status
- Upcoming Activities
- Financial Summary
- Schedule Summary



Current Project Status

- Since Last Report May 17, 2022
- Completed Bundle A Entrance Improvements Four Middle Schools
- Started Bundle B Work, Emphasis on Summer Underground Infrastructure
- Continue Design of Bundle C, D, and E School Site Improvements
 - Bundle D submitted to Division of State Architect (DSA) for review and approval
- Selected Lease Lease-Back (LLB) Development Team Bundles D and E
 - Lusardi Construction
- Completed Drainage Analysis of STEAM Fields



Completed Entrance Modernizations





LMAAC


Spring Valley Academy

La Mesa-Spring Valley Schools



Completed Entrance Modernizations





Parkway STEAM



Bundle B Construction Start

Summer 2023 Construction Start

- Casa De Oro
- Spring Valley Academy
- Highlands Elementary
- Loma Elementary
- Murdock Elementary
- Sweetwater Springs Elementary



Casa De Oro Elementary








Underground Infrastructure Summer Work



Casa De Oro Elementary







Underground Infrastructure Summer Work and New Entrances



Spring Valley Academy







New Access Ramp and Bus Drop-off



Spring Valley Academy



Underground Infrastructure Work







Sweetwater Springs Elementary







Underground Infrastructure Work, Palm Tree Removal, ADA Parking Improvements



Upcoming Activities

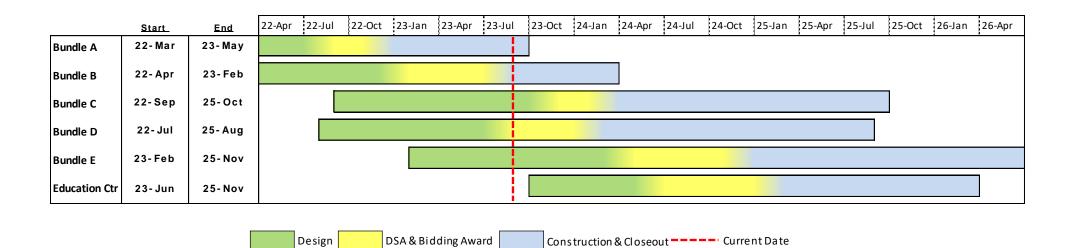
- Complete Bundle B Construction, 7 School Site Improvements
 - Scheduling "Disruptive" work during October Break
- Continue Design of Bundles C, D and E School Site Improvements
 - Submit Bundle C to DSA
- Complete DSA Approval of Bundle D

Current Program Financial Summary

Project Name	Original Budget	Current Budget	Budget Changes	Committed Costs	Expenditures	Remaining Budget	% Committed
Elementary Schools							
Av ondale Site Improvements	\$2,640,853.53	\$2,147,528.43	(\$493,325.10)	\$247,776.35	\$130,604.35	\$1,899,752.08	11.54%
Bancroft Site Improvements	\$1,893,596.29	\$1,850,271.19	(\$43,325.10)	\$199,891.98	\$108,740.98	\$1,650,379.21	10.80%
Casa de Oro Site Improvements	\$4,121,685.39	\$3,754,236.87	(\$367,448.52)	\$3,668,461.63	\$1,905,835.00	\$85,775.24	97.72%
Fletcher Hills Elementary School	\$4,142,269.06	\$4,145,479.86	\$3,210.80	\$267,396.95	\$72,500.23	\$3,878,082.91	6.45%
Highlands Elementary Site Improvements	\$1,602,953.80	\$2,071,531.58	\$468,577.78	\$1,615,053.84	\$449,663.56	\$456,477.74	77.96%
Kempton Site Improvements	\$2,676,367.30	\$2,284,825.98	(\$391,541.32)	\$266,883.17	\$147,138.42	\$2,017,942.81	11.68%
La Mesa Dale Site Improvements	\$8,497,137.87	\$9,883,280.07	\$1,386,142.20	\$739,434.06	\$352,025.30	\$9,143,846.01	7.48%
La Presa Site Improvements	\$4,987,447.34	\$4,880,365.46	(\$107,081.88)	\$413,987.00	\$228.884.50	\$4,466,378.46	8.48%
Lemon Avenue Site Improvements	\$1,751,735.70	\$1,646,141.21	(\$105,594.49)	\$206,354.04	\$102,694.39	\$1,439,787.17	12.54%
Loma Elementary Site Improvements	\$782,071.17	\$951,804.75	\$169,733.58		\$353,048.91		
Mary land Avenue Site Improvements	\$1,584,913.59	\$1,469,319.10	(\$115,594.49)	\$198.709.16	\$105.259.35	\$1.270.609.94	13.52%
Murdock Site Improvements	\$1,659,839.77	\$2,853,103.81	\$1.193.264.04	\$2.204.679.61	\$522.939.51	\$648.424.20	77.27%
Murray Manor Site Improvements	\$2.273.753.02	\$2,273,753.02	\$0.00	* / - /	\$52.272.36	\$2,108,021,51	7.29%
Northmont Site Improvements	\$5,408,296.52	\$5,411,170.54	\$2,874.02	+,	\$108,212.39	\$5,029,957.70	7.04%
Rancho Site Improvements	\$2,001,411.81	\$2,108,443.46	\$107,031.65	\$196,418.93	\$109,695.43	\$1,912,024.53	9.32%
Rolando Site Improvements	\$2,755,932.66	\$3,630,338.17	\$874,405.51	\$267,050.03	\$122,901.08	\$3,363,288.14	7.36%
Sweetwater Springs Site Improvements	\$5,629,939.77	\$3,958,261.57	(\$1,671,678.20)	\$2,201,798.68	\$900,535.84	\$1,756,462.89	55.63%
Middle Schools	ψ0,020,303.11	ψ0,550,201.57	(ψ1,071,070.20)	Ψ2,201,730.00	ψου,οοο.ο+	ψ1,700,402.00	30.0070
Parkway Middle School Entrance Modernizations	\$628,359.69	\$623,275.50	(\$5,084.19)		\$597,409.10		
Parkway Middle School Improvements	\$16,669,083.19	\$16,707,398.74	\$38,315.55	\$1,117,908.85	\$269,935.43	\$15,589,489.89	6.69%
La Mesa Arts Academy Entrance Modernizations	\$628,359.70	\$1,011,163.50	\$382,803.80		\$977,588.92		
La Mesa Arts Academy Site Improvements	\$5,568,238.99	\$4,860,487.38	(\$707,751.61)	\$674,862.79	\$414,368.57	\$4,185,624.59	13.88%
Spring Valley Academy Entrance Modernizations	\$628,359.69	\$768,275.50	\$139,915.81		\$735,731.48		
Spring Valley Academy Site Improvements	\$3,389,591.21	\$3,449,384.21	\$59,793.00	\$2,945,969.90	\$1,626,661.71	\$503,414.31	85.41%
STEAM Academy Entrance Modernizations	\$628,359.69	\$782,874.50	\$154,514.81		\$793,633.96		
STEAM Academy Site Improvements	\$4,621,369.51	\$4,781,863.53	\$160,494.02	\$420,132.27	\$227,408.37	\$4,361,731.26	8.79%
Other District Sites							
STEAM Slope Stabilization	\$6,606,524.75	\$6,560,840.70	(\$45,684.05)	\$2,488,431.25	\$2,334,084.25	\$4,072,409.45	37.93%
Infrastructure Repairs - Districtwide	\$6,443,178.98	\$6,443,178.98	\$0.00	\$5,000.00	\$5,000.00	\$6,438,178.98	0.08%
Energy Efficiency Projects - Districtwide	\$10,371,056.42	\$10,371,056.42	\$0.00	\$10,371,056.42	\$10,371,056.42	\$0.00	100.00%
Security Fencing	\$718,290.00	\$718,289.50			\$734,617.73		
Operations Center							
Operations Center Trailer Demolition	\$65,252.63	\$150,732.64	(\$3,146.63)	\$150,732.64	\$150,732.64	\$0.00	100.00%
Portable Building	\$329,545.99	\$92,655.75	(\$291,369.27)	\$92,655.75	\$92,655.75	\$0.00	100.00%
Operations Center Site Improvements	\$1,908,207.11	\$1,931,510.38	\$23,303.27	\$199,665.36	\$96,122.49	\$1,731,845.02	10.34%
Education Service Center	00040047	00.040.040.47	# 0.00	# 0.00	00.00	\$0.00	0.000/
Education Center Site Improvements	\$6,248,616.17	\$6,248,616.17	\$0.00	\$0.00	\$0.00	\$6,248,616.17	0.00%
Program Common Costs & Contingencies		*****	4		Aa:	A	
Program Administration	\$9,855,691.69	\$8,660,922.64	\$0.00		\$1,499,956.51	\$4,864,567.71	43.83%
Program Contingency	\$3,000,000.00	\$2,941,736.02	\$451,281.00	· ·	\$0.00		0.00%
Program Reserve	\$4,000,000.00	\$4,000,000.00	\$0.00	\$0.00	\$0.00		0.00%
Program Totals	\$136,000,000.00	\$136,424,117.13	\$1,267,035.99	\$40,824,190.96	\$26,699,914.93	\$95,599,926.17	29.92%

La Mesa-Spring Valley Schools

Schedule





Measure V Bond Program Update

Questions.....